

Family Toolkit Resource

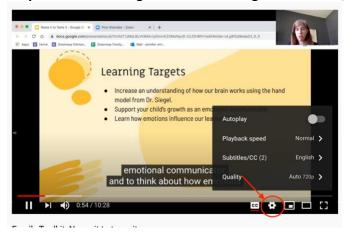
Translating Video Captions on YouTube

YouTube will translate video captions into the language that you choose. Follow the steps below to make this change.

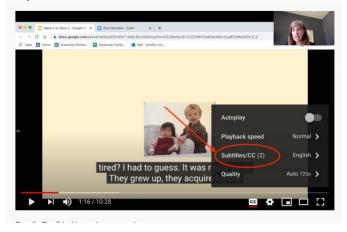
- **Step 1:** Go to https://www.youtube.com/BeavertonSchools
- Step 2: Click on the video you want to watch and pause it.
- **Step 3:** Click on the "CC/Closed Caption" icon to turn on captions.



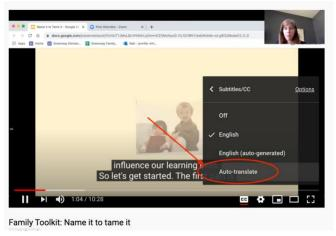
Step 4: Click on the gear icon to the right of the "CC/Closed Caption" icon.



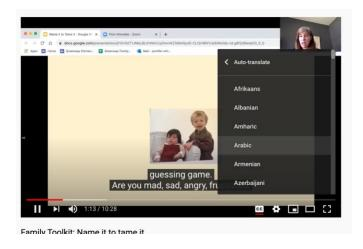
Step 5: Click on "Subtitles/CC."



Step 6: Click on "Auto-Translate."



Step 7: Choose your language.



Step 8: Watch your video with captions in your chosen language.